

					Undergrad	uate				Graduate											
	Faculty of Arts	Faculty of Human & Social Sciences	Faculty of Liberal Arts	Faculty of Music	Faculty of Science	Hallman Faculty of Social Work	Lazaridis School of Business and Economics	Martin Luther University Coll	Total	Faculty of Arts	Faculty of Education	Faculty of Human & Social Sciences	Faculty of Liberal Arts	Faculty of Music	Faculty of Science	Hallman Faculty of Social Work	Intl Policy & Governance	Lazaridis School of Business and Economics	Martin Luther University Coll	Total	GRAND TOTAL
Acton	0	0	0	0	0	0	1	0	1	0	0	0	0	0	0	0	0	0	0	0	1
Ajax	3	0	1	0	2	0	4	0	10	1	0	0	0	0	0	1	0	0	0	2	12
Alliston	0	0	0	0	0	0	1	0	1	1	0	0	0	0	0	0	0	0	0	1	2
Alma	0	1	0	0	0	0	1	0	2	0	0	0	0	0	0	0	0	0	0	0	2
Alvinston	0	0	0	0	0	0	1	0	1	0	0	0	0	0	0	0	0	0	0	0	1
Amaranth	0	0	0	0	0	0	1	0	1	0	0	0	0	0	0	0	0	0	0	0	1
Amherstview	0	0	0	0	0	0	1	0	1	0	0	0	0	0	0	0	0	0	0	0	1
Ancaster	0	2	1	0	3	0	4	0	10	0	0	2	0	0	0	0	0	1	1	4	14
Angus	0	0	0	0	0	0	0	0	0	1	0	0	0	0	0	0	0	0	0	1	1
Ariss	0	0	0	0	2	0	1	0	3	0	0	0	0	0	0	0	0	0	0	0	3
Arva	0	0	0	0	1	0	0	0	1	0	0	0	0	0	0	0	0	0	0	0	1
Aurora	0	1	1	0	4	0	9	0	15	0	0	0	0	0	1	0	0	1	0	2	17
Aylmer	0	0	0	0	1	0	1	0	2	0	0	0	0	0	0	1	0	0	0	1	3
Ayr	0	0	0	0	1	0	0	0	1	0	0	0	0	0	2	0	0	0	0	2	3
Baden	0	0	0	0	0	0	2	0	2	0	0	0	0	0	0	0	0	0	0	0	2
Barrie	1	1	0	0	1	0	10	0	13	1	0	0	0	1	2	1	0	1	0	6	19
Barrys Bay	0	0	0	0	0	0	0	0	0	0	0	0	0	0	0	0	0	1	0	1	1
Bayfield	0	0	0	0	0	0	0	0	0	0	0	0	0	0	1	0	1	0	0	2	2
Beamsville	0	0	0	0	0	0	2	0	2	0	0	0	0	0	0	0	0	0	0	0	2
Beaverton	0	0	0	0	0	0	0	0	0	0	0	0	0	0	0	1	0	0	0	1	1
Beeton	0	0	0	0	0	0	1	0	1	0	0	0	0	0	0	0	0	0	0	0	1
Belle River	0	0	0	0	1	0	0	0	1	0	0	0	0	0	0	0	0	0	0	0	1
Belleville	0	0	0	0	1	0	0	0	1	0	0	0	0	0	0	0	0	0	0	0	1
Belmont	0	0	0	0	1	0	0	0	1	0	0	0	0	0	0	0	0	0	0	0	1
Binbrook	0	0	0	0	0	0	1	0	1	0	0	0	0	0	0	0	0	0	0	0	1
Blue Mountains	0	0	0	0	0	0	1	0	1	0	0	0	0	0	0	0	0	0	0	0	1
Blyth	0	0	0	0	0	0	0	0	0	1	0	0	0	0	0	0	0	0	0	1	1
Bolton	0	0	0	0	1	0	3	0	4	0	0	0	0	0	0	0	0	0	0	0	4
Bowmanville	0	0	0	0	0	0	1	0	1	0	0	0	0	0	0	1	0	0	0	1	2
Bracebridge	0	0	0	0	0	0	1	0	1	0	0	0	0	0	0	1	0	0	0	1	2
Bradford	1	0	0	0	1	0	0	0	2	0	0	0	0	0	0	0	0	0	0	0	2
Bradford West Gwillimbury	0	0	0	0	1	0	1	0	2	0	0	0	0	0	0	0	0	0	0	0	2

E2 1 of 9



					Undergrad	uate				Graduate											
	Faculty of Arts	Faculty of Human & Social Sciences	Faculty of Liberal Arts	Faculty of Music	Faculty of Science	Hallman Faculty of Social Work	Lazaridis School of Business and Economics	Martin Luther University Coll	Total	Faculty of Arts	Faculty of Education	Faculty of Human & Social Sciences	Faculty of Liberal Arts	Faculty of Music	Faculty of Science	Hallman Faculty of Social Work	Intl Policy & Governance	Lazaridis School of Business and Economics	Martin Luther University Coll	Total	GRAND TOTAL
Bramalea	0	0	1	0	0	0	0	0	1	0	0	0	0	0	0	0	0	0	0	0	1
Brampton	18	7	3	0	41	0	63	0	132	2	0	0	0	0	7	5	0	12	0	26	158
Branchton	0	0	0	0	1	0	0	0	1	0	0	0	0	0	0	0	0	0	0	0	1
Brantford	3	7	4	1	6	1	6	0	28	1	0	2	1	0	3	1	0	0	0	8	36
Breslau	1	0	0	0	0	0	0	0	1	0	0	0	0	0	1	0	0	0	0	1	2
Bright'S Grove	0	0	0	0	0	0	2	0	2	0	0	0	0	0	0	0	0	0	0	0	2
Burgessville	0	0	0	0	0	0	1	0	1	0	0	0	0	0	0	0	0	0	0	0	1
Burlington	6	3	1	0	8	0	33	0	51	2	0	2	0	1	4	2	0	3	1	15	66
Caledon	2	0	0	0	3	0	4	0	9	1	0	0	0	0	2	0	0	2	0	5	14
Caledon East	0	0	0	0	0	0	1	0	1	0	0	0	0	0	0	0	0	1	0	1	2
Caledon Village	0	0	0	0	0	0	0	0	0	0	0	0	0	0	0	0	0	0	1	1	1
Caledonia	2	1	0	0	0	0	0	0	3	0	0	0	0	0	0	0	0	0	1	1	4
Cambridge	6	3	2	0	8	0	12	1	32	3	0	0	0	0	4	3	0	3	1	14	46
Carlisle	0	0	0	0	0	0	1	0	1	0	0	0	0	0	1	0	0	0	0	1	2
Carp	0	0	0	0	1	0	0	0	1	0	0	0	0	0	1	0	0	0	0	1	2
Chatham	0	0	1	0	0	0	2	0	3	1	0	0	0	0	1	0	0	0	0	2	5
Churchill	0	0	0	0	0	0	0	0	0	0	0	0	0	0	1	0	0	0	0	1	1
Claremont	0	0	0	0	0	0	0	0	0	0	0	0	0	1	0	0	0	0	0	1	1
Clarksburg	1	0	0	0	0	0	0	0	1	0	0	0	0	0	0	0	0	0	0	0	1
Cobourg	0	0	0	0	0	0	0	0	0	0	0	0	0	0	1	0	0	0	0	1	1
Colborne	0	0	0	0	0	0	0	0	0	0	0	0	1	0	0	0	0	0	0	1	1
Collingwood	0	0	0	0	0	0	0	0	0	0	0	0	0	0	1	0	0	0	0	1	1
Concord	2	0	0	0	1	0	2	0	5	0	0	0	0	0	1	0	0	0	0	1	6
Conestogo	0	0	0	0	0	0	1	0	1	1	0	0	0	0	0	0	0	0	0	1	2
Corbyville	0	0	0	0	0	0	0	0	0	0	0	0	0	0	0	0	0	0	1	1	1
Cornwall	0	0	0	0	0	0	0	0	0	1	0	0	0	0	0	0	0	0	0	1	1
Courtice	1	0	0	0	0	0	0	0	1	0	0	0	0	0	0	0	0	0	0	0	1
Cumberland Beach	0	0	0	0	1	0	0	0	1	0	0	0	0	0	0	0	0	0	0	0	1
Denfield	0	0	0	0	0	0	0	0	0	0	0	0	0	0	1	0	0	0	0	1	1
Dorchester	0	0	0	0	0	0	1	0	1	0	0	0	0	0	1	0	0	0	0	1	2
Dresden	0	0	0	0	0	0	1	0	1	0	0	0	0	0	0	0	0	0	0	0	1
Drumbo	0	0	0	0	0	0	0	0	0	0	0	0	0	0	0	0	0	0	1	1	1

E2 2 of 9



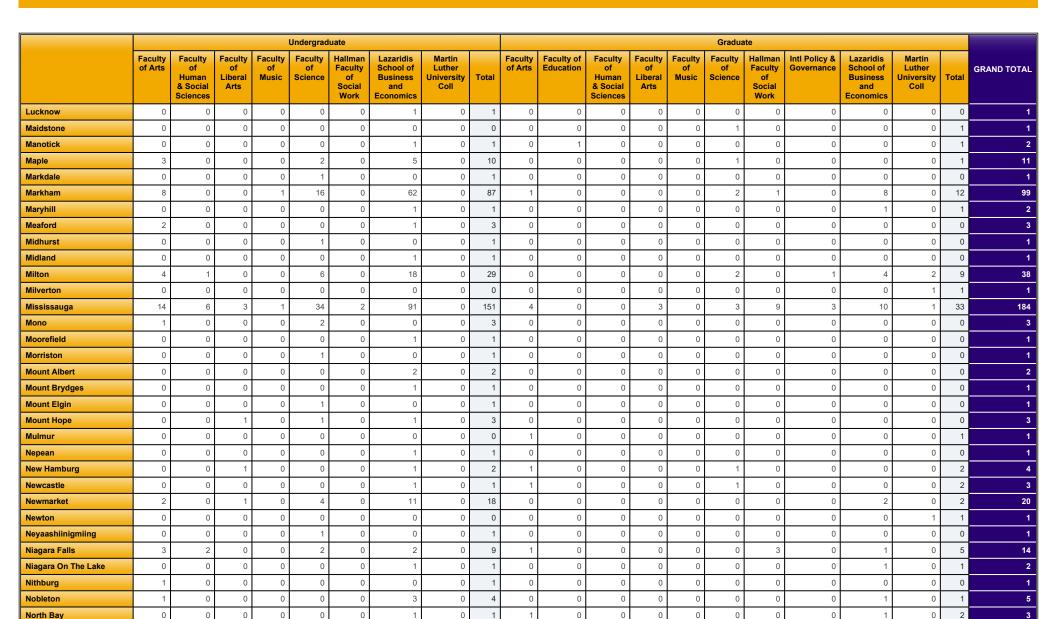
					Undergrad	luate				Graduate											
	Faculty of Arts	Faculty of Human & Social Sciences	Faculty of Liberal Arts	Faculty of Music	Faculty of Science	Hallman Faculty of Social Work	Lazaridis School of Business and Economics	Martin Luther University Coll	Total	Faculty of Arts	Faculty of Education	Faculty of Human & Social Sciences	Faculty of Liberal Arts	Faculty of Music	Faculty of Science	Hallman Faculty of Social Work	Intl Policy & Governance	Lazaridis School of Business and Economics	Martin Luther University Coll	Total	GRAND TOTAL
Dundas	1	0	0	0	1	0	5	0	7	0	0	0	1	0	1	1	0	0	0	3	10
East Garafraxa	0	0	0	0	1	0	0	0	1	0	0	0	0	0	0	0	0	0	0	0	1
East Gwillimbury	0	0	0	0	0	0	2	0	2	0	0	0	0	0	0	0	0	0	0	0	2
East York	1	0	0	0	2	0	6	0	9	0	0	0	0	0	0	0	0	0	0	0	9
Elmira	1	0	0	0	1	0	3	0	5	0	0	0	0	0	2	0	0	0	1	3	8
Elmvale	0	0	0	0	0	0	0	0	0	0	0	0	0	0	1	0	0	0	1	2	2
Elmwood	0	0	0	0	0	0	1	0	1	0	0	0	0	0	0	0	0	0	0	0	1
Elora	1	0	0	0	0	1	2	0	4	0	0	0	1	0	0	0	0	0	0	1	5
Etobicoke	4	3	0	0	6	0	16	0	29	0	0	0	0	0	1	0	0	4	1	6	35
Everett	0	0	0	0	0	0	0	0	0	0	0	0	0	0	1	0	0	0	0	1	1
Exeter	0	0	0	0	1	0	0	0	1	0	0	0	0	0	0	0	0	0	1	1	2
Fenelon Falls	0	0	0	0	0	0	1	0	1	0	0	0	0	0	0	0	0	0	0	0	1
Fergus	1	0	0	0	0	0	0	0	1	0	0	0	0	0	0	2	0	0	0	2	3
Flesherton	1	0	0	0	0	0	0	0	1	0	0	0	0	0	0	0	0	0	0	0	1
Fonthill	0	0	0	0	1	0	0	0	1	0	0	0	0	0	0	0	0	0	0	0	1
Fort Erie	1	0	0	0	0	1	0	0	2	0	0	0	0	0	0	0	0	0	0	0	2
Fullarton	0	0	0	0	1	0	0	0	1	0	0	0	0	0	0	0	0	0	0	0	1
Georgetown	2	1	0	0	2	0	6	0	11	0	0	0	0	0	0	0	0	1	0	1	12
Georgina	0	0	0	0	0	0	1	0	1	0	0	0	0	0	0	0	0	0	0	0	1
Goderich	0	0	0	0	2	0	0	0	2	0	0	0	0	0	0	0	0	0	0	0	2
Gormley	0	0	0	0	0	0	1	0	1	0	0	0	0	0	0	0	0	0	0	0	1
Grand Valley	0	0	0	0	1	0	0	0	1	0	0	0	0	0	0	0	0	0	0	0	1
Grimsby	0	0	0	0	0	0	0	0	0	0	0	0	0	0	0	0	0	1	0	1	1
Guelph	4	1	2	0	7	0	14	0	28	5	0	1	1	1	7	8	1	3	5	32	60
Hamilton	4	4	3	0	7	0	8	0	26	1	0	2	1	2	2	6	1	4	4	23	49
Hannon	0	0	0	0	0	0	1	0	1	0	0	0	0	0	0	0	0	0	0	0	1
Hanover	0	0	0	0	0	0	0	0	0	1	0	0	0	0	0	0	0	0	1	2	2
Harriston	0	0	0	0	0	0	0	0	0	0	0	0	0	0	0	0	0	0	1	1	1
Heidelberg	0	0	0	0	0	0	1	0	1	0	0	0	0	0	0	0	0	1	1	2	3
Hensall	0	0	0	0	0	0	2	0	2	0	0	0	0	0	0	0	0	0	0	0	2
Hillsburgh	0	0	0	0	0	0	1	0	1	0	0	0	0	0	0	0	0	0	0	0	1
Holland Landing	0	0	0	0	1	0	1	0	2	0	0	0	1	0	0	0	0	0	1	2	4

E2 3 of 9

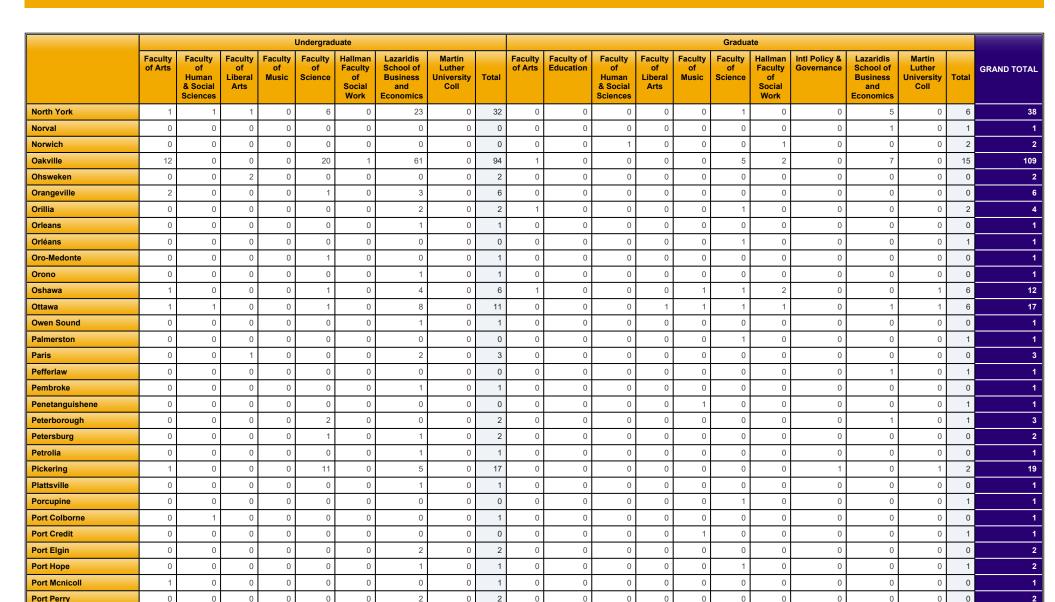


					Undergrad	uate				Graduate											
	Faculty of Arts	Faculty of Human & Social Sciences	Faculty of Liberal Arts	Faculty of Music	Faculty of Science	Hallman Faculty of Social Work	Lazaridis School of Business and Economics	Martin Luther University Coll	Total	Faculty of Arts	Faculty of Education	Faculty of Human & Social Sciences	Faculty of Liberal Arts	Faculty of Music	Faculty of Science	Hallman Faculty of Social Work	Intl Policy & Governance	Lazaridis School of Business and Economics	Martin Luther University Coll	Total	GRAND TOTAL
Holstein	1	0	0	0	0	0	0	0	1	0	0	0	0	0	0	0	0	0	0	0	1
Huntsville	0	0	0	0	0	0	0	0	0	0	0	0	0	0	0	1	0	0	0	1	1
Ilderton	0	0	0	0	1	0	1	0	2	0	0	0	0	0	0	0	0	0	0	0	2
Indian River	0	0	0	0	0	0	0	0	0	0	0	0	0	0	0	1	0	0	0	1	1
Ingersoll	0	0	0	0	1	0	2	0	3	1	0	0	0	0	0	0	0	0	1	2	5
Inglewood	1	0	0	0	0	0	1	0	2	0	0	0	0	0	0	0	0	0	0	0	2
Innerkip	0	1	0	0	0	0	0	0	1	0	0	0	0	0	0	0	0	0	0	0	1
Innisfil	0	0	0	0	1	0	0	0	1	0	0	0	0	0	0	0	1	1	0	2	3
Iroquois Falls	0	0	0	0	0	0	0	0	0	0	0	0	0	0	1	0	0	0	0	1	1
Jacques	0	0	0	0	0	0	0	0	0	0	0	0	0	0	0	0	1	0	0	1	1
Jarvis	0	0	0	0	1	0	0	0	1	0	0	0	0	0	0	0	0	0	0	0	1
Kanata	0	0	0	0	2	0	0	0	2	1	0	0	0	0	0	0	0	0	0	1	3
Kenilworth	0	1	0	0	0	0	0	0	1	0	0	0	0	0	0	0	0	0	0	0	1
Kerwood	0	0	0	0	0	0	1	0	1	0	0	0	0	0	0	0	0	0	0	0	1
Keswick	0	0	0	0	1	0	0	0	1	0	0	0	0	0	2	0	0	0	0	2	3
Kincardine	0	0	0	0	0	0	1	0	1	0	0	0	0	0	0	0	0	0	0	0	1
King City	0	0	0	0	2	0	0	0	2	0	0	0	0	1	0	0	0	0	0	1	3
Kingston	0	0	0	0	0	0	3	0	3	0	0	0	0	1	0	1	0	1	0	3	6
Kingsville	0	0	0	0	0	0	1	0	1	0	0	0	0	0	0	0	0	0	0	0	1
Kirkton	0	0	0	0	0	0	1	0	1	0	0	0	0	0	0	0	0	0	0	0	1
Kitchener	27	6	4	0	43	0	34	0	114	12	0	0	0	0	29	22	9	15	10	97	211
Kleinburg	0	0	0	0	0	0	2	0	2	0	0	0	0	0	0	1	0	0	0	1	3
Lakehurst	0	0	0	0	0	0	0	0	0	0	0	0	0	0	1	0	0	0	0	1	1
Lakeshore	0	0	0	0	0	0	1	0	1	0	0	0	0	0	0	0	0	0	0	0	1
Lakeside	0	0	0	0	0	0	0	0	0	0	0	0	0	0	0	0	1	0	0	1	1
Lasalle	0	0	0	0	1	0	2	0	3	0	0	0	0	0	0	0	0	0	0	0	3
Leamington	1	0	0	0	0	0	0	0	1	0	0	0	0	0	0	0	0	0	0	0	1
Limehouse	0	0	0	0	0	0	2	0	2	0	0	0	0	0	0	0	0	0	0	0	2
Lindsay	0	0	0	0	0	0	2	0	2	0	0	0	0	0	0	0	0	0	0	0	2
Listowel	0	0	0	0	0	0	2	0	2	2	1	0	0	0	0	0	0	0	0	3	5
Little Britain	0	0	0	0	0	0	0	0	0	0	0	0	0	0	0	0	0	1	0	1	1
London	0	0	0	0	5	0	22	0	27	2	0	0	0	1	6	3	0	2	4	18	45

E2 4 of 9

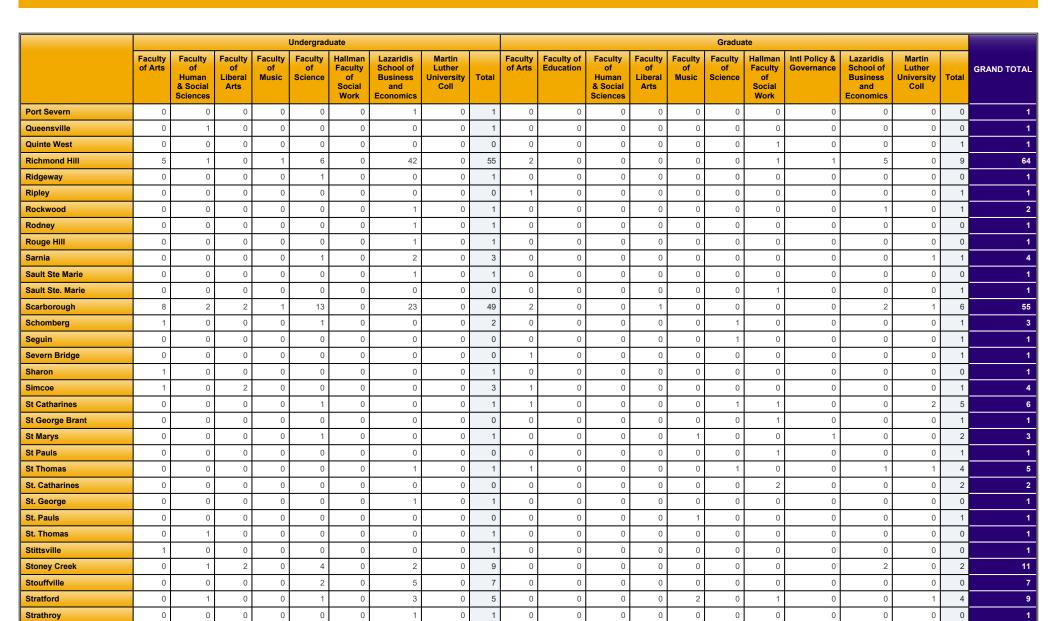


E2 5 of 9



E2 6 of 9

Port Rowan



E2 7 of 9



					Undergrad	uate				Graduate											
	Faculty of Arts	Faculty of Human & Social Sciences	Faculty of Liberal Arts	Faculty of Music	Faculty of Science	Hallman Faculty of Social Work	Lazaridis School of Business and Economics	Martin Luther University Coll	Total	Faculty of Arts	Faculty of Education	Faculty of Human & Social Sciences	Faculty of Liberal Arts	Faculty of Music	Faculty of Science	Hallman Faculty of Social Work	Intl Policy & Governance	Lazaridis School of Business and Economics	Martin Luther University Coll	Total	GRAND TOTAL
Sudbury	0	0	0	0	0	0	3	0	3	0	0	0	0	0	0	1	0	0	0	1	4
Sutton	0	0	0	0	1	0	0	0	1	0	0	0	0	0	0	0	0	0	0	0	1
Tara	0	0	0	0	2	0	0	0	2	0	0	0	0	0	0	0	0	1	0	1	3
Tavistock	0	0	0	0	0	0	0	0	0	0	0	0	0	0	0	0	0	1	0	1	1
Thornbury	0	0	0	0	0	0	2	0	2	0	0	0	0	0	0	0	0	0	0	0	2
Thornhill	6	1	0	0	8	0	23	0	38	1	0	0	0	1	2	0	0	1	0	5	43
Thorold	0	0	0	0	1	0	0	0	1	0	0	0	0	0	0	0	0	0	0	0	1
Thunder Bay	0	0	0	0	2	0	1	0	3	0	0	0	0	1	0	1	0	0	0	2	5
Tilbury	0	0	0	0	1	0	1	0	2	0	0	0	0	0	0	0	0	0	0	0	2
Timmins	0	0	0	0	0	0	1	0	1	0	0	0	0	0	0	0	0	0	0	0	1
Toronto	19	3	1	0	38	0	115	0	176	8	0	3	2	4	6	9	4	26	5	67	243
Tottenham	0	0	0	0	1	1	0	0	2	0	0	0	0	0	0	0	0	0	0	0	2
Troy	0	0	0	0	0	0	1	0	1	0	0	0	0	0	0	0	0	0	0	0	1
Unionville	0	0	0	0	1	0	0	0	1	0	0	0	0	0	0	0	0	0	0	0	1
Uxbridge	0	0	0	0	0	0	1	0	1	0	0	0	0	0	0	0	0	0	0	0	1
Vaughan	0	0	0	0	5	0	10	0	15	0	0	0	0	0	0	1	0	1	0	2	17
Walkerton	0	0	0	0	0	0	1	0	1	0	0	0	1	0	0	0	0	0	0	1	2
Wasaga Beach	1	0	1	0	0	0	2	0	4	0	0	0	0	0	0	1	0	0	0	1	5
Wateloo	0	0	0	0	0	0	0	0	0	0	0	0	0	0	0	0	0	1	0	1	1
Waterdown	0	0	0	0	0	0	2	0	2	0	0	0	0	0	1	0	0	0	1	2	4
Waterford	0	0	0	0	1	0	0	0	1	0	0	0	0	0	0	0	0	0	0	0	1
Waterloo	22	4	6	0	36	0	47	0	115	23	0	0	1	4	41	15	8	30	9	131	246
Welland	0	1	0	0	1	0	0	0	2	1	0	0	0	0	0	0	0	0	0	1	3
Wellesley	0	1	0	0	0	0	0	0	1	0	0	0	0	0	0	0	0	0	1	1	2
West Montrose	1	0	0	0	0	0	2	0	3	0	0	0	0	0	0	0	0	0	0	0	3
Whitby	0	0	1	0	1	0	8	0	10	0	0	0	0	0	1	2	0	3	0	6	16
Whitchurch-Stouffville	0	0	0	0	0	0	2	0	2	0	0	0	0	0	0	0	0	0	0	0	2
Windham Centre	0	0	1	0	0	0	0	0	1	0	0	0	0	0	0	0	0	0	0	0	1
Windsor	1	1	0	0	1	0	1	0	4	1	0	0	0	0	1	1	0	0	1	4	8
Woodbridge	2	0	0	0	3	0	10	0	15	0	0	0	0	1	3	0	0	1	1	6	21
Woodstock	0	0	0	0	0	0	1	0	1	1	0	1	1	0	1	1	2	0	0	7	8
York	0	0	0	0	0	0	2	0	2	0	0	0	0	0	0	0	0	0	0	0	2

E2 8 of 9



## Enrolment Distribution By Geographic Source For Full Time Students From Ontario By Level and By Faculty 2021 Spring as at JUN 30

					Undergrad	uate				Graduate											
	Faculty of Arts		of Liberal Arts	of	Faculty of Science	Faculty	Lazaridis School of Business and Economics	Martin Luther University Coll			Faculty of Education	of	of Liberal	of	Faculty of Science		Intl Policy & Governance	School of	Martin Luther University Coll		GRAND TOTAL
Zurich	0	0	0	0	0	0	0	0	0	0	0	0	0	0	1	0	0	0	0	1	1
GRAND TOTAL	225	73	50	5	433	7	976	1	1770	99	2	14	17	28	175	123	36	181	71	746	2516

E2 9 of 9